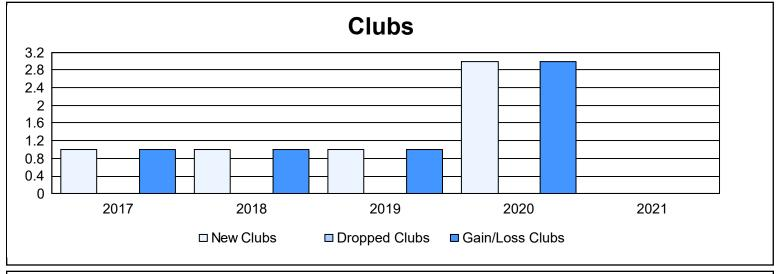
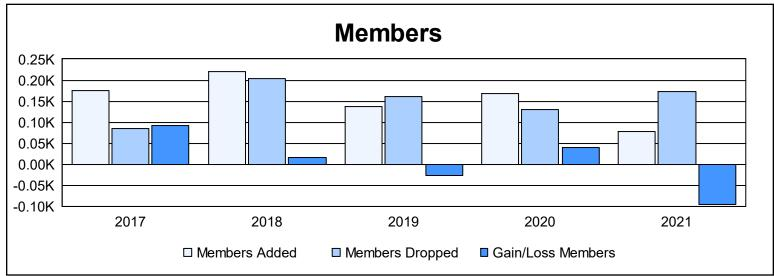
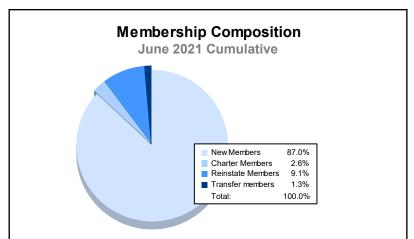
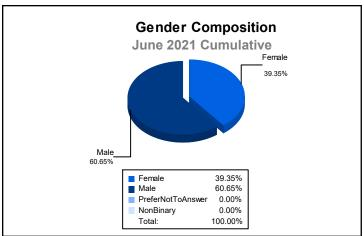
District 11 B1 As of June 2021 Cumulative

Year	New Clubs	Dropped Clubs	Gain/ Loss Clubs	New Members	Charter Members	Reinstate Members	Transfer Members	Total Member Added	Total Members Dropped	Gain/ Loss Members
2016-2017	1	0	1	100	71	4	1	176	84	92
2017-2018	1	0	1	135	75	4	7	221	204	17
2018-2019	1	0	1	103	24	3	6	136	162	-26
2019-2020	3	0	3	54	101	7	7	169	129	40
2020-2021	0	0	0	67	2	7	1	77	173	-96
Average	1	0	1	92	55	5	4	156	150	5









MBR0065 Page 2 of 2 11/15/2021 2:31:27AM